

Live Web: www.wsk.it

111

motorsport.com



OK Junior /OKN Junior – Race Director Events' Notes


In many new

mes

N-REP



Final Cup Rd.2-2023





Lenght m.1300 – Pole Position : Right





THE OFFICIALS DURING THE EVENT



Chairman of the Panel – Mr. Oronzo Di Bari

Technical Delegate

Race Director

Mr. Giuseppe Nunziante Mr. Mario Pacella

Mr . Marco Carlino Mr . Alessandro Ferrari





OK Junior / OKN Junior Race Distance

Heats 12 Laps

Prefinal 16 Laps

Final

16 Laps







You must use <u>YOUR</u> Transponder during <u>each session</u>!! (Practice, Warm up, Heats and Races)



QUALIFYING PRACTICE SESSIONS

In accordance to the timing, 1 Qualifying Practice session is scheduled. (06 MINUTES)

If a Driver stops in the Repairs Area or in the Servicing Park, it will be <u>final</u>. He/she shall not be allowed to start again.





GRID Exit



White Line is the Limit for the start out of the Grid



During Formation Lap



• → No zigzag driving behavior for warm up of tyres from the RED LINE to the Starting Area





INFORMATION Sporting Regulation

• If a Driver starts from the Assembly Area after the intervention of a Mechanic, he will take the start from the back of the formation , irrispective of the number of the Formation Laps .

(FIA KARTING - General Prescriptions-2023)

FORMATION LAP







STARTING PROCEDURE







STARTING PROCEDURE







STARTING PROCEDURE






Only when the lights are OFF you can move out of the lines


















Time penalty-Starting procedure


For driving out of the start corridor before the lights have been switched off:

Penalty of 3 seconds for partly crossing the corridor

Penalty of 10 seconds for completely fetting out of the corridor



Additional Formation Lap









REPAIR AREA IN

REPAIR AREA OUT GRID Exit





Look in the right side

NEUTRALISATION DURING A HEAT / RACE



NEUTRALISATION DURING A HEAT / RACE






ONE SINGLE LINE BEHIND THE LEADER SLOW SPEED NO OVERTAKE



YELLOW FLAG IMMOBILE 1 LAP TO RESTART

GREEN FLAG OVERTAKE AFTER CROSS THE FINISH LINE











h) Each lap completed during the neutralisation will be counted as a racing lap.

i) If the race finishes during the neutralisation, the karts will take the chequered flag as usual, without being allowed to overtake.

RED FLAG

With slow speed back to the Starting Area or Servicing Parc and <u>STOP-Follow the indications</u>



FLAGS & INFORMATION



FRONT FAIRING







FRONT FAIRING

The black flag with an orange disc will not be shown to a driver if his front fairing is no longer in the correct position.

If the judge of fact reports that the front fairing on one or more karts was no longer in the correct position when the "black and white chequered flag" was waved and the kart(s) concerned crossed the finish line, a time penalty of <u>05 seconds</u> will be imposed on the driver(s) concerned. <u>This time penalty is not susceptible to appeal.</u>





NO PRIVATE ON BOARD CAMERA

WW.racingsteps.com

On kart and on the helmet is forbidden




UNDER INVESTIGATION

- If the driver don't respect the Sporting Regulation
- If the driver have caused a collision
- If the driver don't respect flag signalling
- •-Art 2.24 –Incident General Prescriptions

The Race Control show the panel **UNDER INVESTIGATION**



•**DURING PREFINAL & FINAL**






OVERTAKING IS FORBIDDEN IN THIS AREA – Yellow / Green





SHOWS ONLY ONCE AND THE DRIVER MUST TO THE REPAIR IMMEDIATELY !



162



• In the case of a "WET RACE", the choice of tyres will be left to the appreciation of the Drivers; The Race Director reserving the right to use the Black Flag if the deems that a Driver's kart is fitted with the wrong set of tyres and that the Driver is too slow and dangerous for other Drivers. The use of "SLICK" tyres is therefore mandatory in any other case.







Only for the Final, starting grid on track Kart, Driver and Mechanic



We wish you a very good weekend